

Warewashing Electric Personal Protective Equipment (PPE) Washer with electronic control, drain pump, detergent dispenser, Fire Brigade

| ITEM # | | |
|---------|--|--|
| MODEL # | | |
| NAME # | | |
| SIS # | | |
| | | |
| AIA# | | |



506064 (EPPWELGFB) Electric Personal Protective Equipment (PPE) Washer with electronic control, drain pump, detergent dispenser, Fire Brigade

Short Form Specification

Item No.

304 AISI stainless steel front and side panels, wash tank, tank filter and wash and rinse arms. Double skinned insulated door divided in 2 parts with 180° frontal opening. N. 4 washing cycles.

Built-in atmospheric, insulated water boiler (10,5 kW), 18-liter capacity, combined with rinse booster pump guarantee a constant hot rinse temperature of 60°C. Boiler with 304 welding for protection against corrosion. Wash Safe Control assures the correct water temperature and pressure during the rinse phase to guarantee a perfect rinsing performance independent from the water pressure in the network (min. 0,5 bar).

High efficiency air gap (class A) in water inlet circuit to avoid water being syphoned back into the network as a result of a sudden drop in mains pressure. Fault auto-diagnosis system. Self-cleaning cycle. Drain pump and detergent dispenser included.

Pre-arrangements for connection to an Energy Management device and to an automatic detergent dispenser. WRC compliant components.

Cell dimensions mm1340x710x570h.

For front-feed loading. IPX5 water protection.

Supplied with: n. 1 basket in stainless steel.

Main Features

- Industrial cleaning machine to wash and sanitize protective personal equipments in steel, composite, rubber, fabric, plastic etc. from grease, residues of combustion gases, toxins etc. in just few minutes to save time and minimize contamination
- Door divided in two parts with 180° frontal opening for a better and easier load.
- Fault auto-diagnosis system. Self-cleaning cycle. Drain pump and detergent dispenser included.
- Pre-arrangements for connection to an automatic detergent dispenser.
- IPX5 water protection.
- Low noise level.
- Simple service from the front.

Construction

- 304 AISI stainless steel front and side panels, wash tank, tank filter and wash and rinse arms.
- Equipped with side washing arms in addition to upper and lower wash arms.
- Supplied with: n. 1 basket in stainless steel.

Included Accessories

• 1 of Reinforced stainless steel basket for pot&pan, 1351mm

Optional Accessories

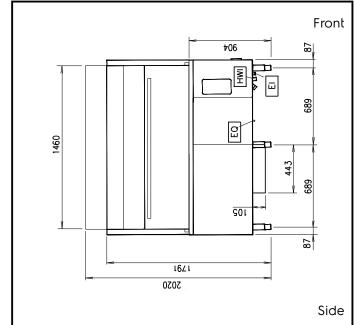
- Filter for total demineralization PNC 864015 🗅 • Filter for partial demineralization PNC 864017 🔲 Kit to measure total and partial PNC 864050 🗅 water hardness PNC 864367 D Filter for total demineralization Reinforced stainless steel basket PNC 864395 \Box for pot&pan, 1351mm Kit basket insert for 4 breathing PNC 913702 🔲 masks for Personal Protective Equipment (PPE) Washer (L+UC) Kit holder for 12 universal lung PNC 913704 📮 regulators for Personal Protective Equipment (PPE) Washer (L) PNC 913705 🔲 Universal stainless steel basket 500x500mm) for Personal Protective Equipment (PPE) Washer (UC) PNC 913706 📮 Kit flexible holders for 6 carrier
- Kit flexible holders for 6 carrier plates with breathing air cylinders or 12 breathing air cylinders for Personal Protective Equipment (PPE) Washer (L)

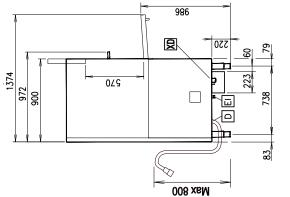
APPROVAL:







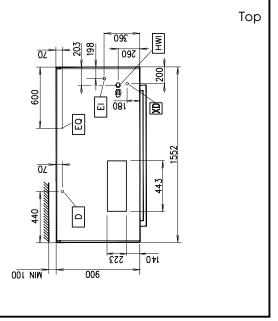




Drain

ΕI Electrical inlet (power) EO **Electrical Outlet** HWI Hot water inlet

Detergent connection



Electric

Supply voltage: 400 V/3N ph/50 Hz

26 kW Electrical power, max: **Default Installed Power:** 17 kW 5 kW Wash pump power:

Water:

Pressure, min-max: 0.5-7 bar

Washing cycle electrical

elements:

10,5 kW

Hot rinse cycle duration

(sec.):

ISO 9001; ISO 14001

50 °C Water supply temperature*: Washing tank capacity (It): 150 18 Boiler Capacity (It):

Key Information:

Rinsing water consumption (per cycle):

12 lt

Washing cycle temperature: 55-65 °C Hot rinse cycle temperature:

60 °C 4 (180/360/540/inf)

N° of working cycles: Cell dimensions - width: 1340 mm 710 mm Cell dimensions - depth: Cell dimensions - height: 570 mm External dimensions, Width: 1552 mm

900 mm External dimensions, Depth: 1791 mm External dimensions, Height: Net weight: 300 kg Shipping weight: 380 kg Shipping height: 2090 mm Shipping width: 1770 mm Shipping depth: 1130 mm Shipping volume: 4.18 m³





